





Bar refrigeration has never looked so good

The BackBar series has undergone a facelift. The newly designed BackBar X features a sharper, seamless louvre blade design, while the doors have been upgraded to energy efficient, frameless glass, featuring new anti-condensation technology, and are equipped with sleek easy grip handles.

BackBar X offers far more than cosmetic changes. In addition to quieter operation, the range offers unrivalled energy savings and advanced design features to deliver optimal cooling performance.

An Exciting New Look

Ultra-Modern Look

Frameless glass doors with superior energy efficient anti-condensation technology, louvre blade design, and a new easy grip handle.

Long-Life Reliability

Solid engineering, quality materials and industrial grade powder coat finish, ensures your cabinet maintains its appearance, product durability and high performance.

Easy Servicing

BackBar X has been designed for troublefree operation; our easy service design allows quick access for cleaning and maintenance, minimising disruption.

Maximum Cooling Performance

Serve your customers a perfectly cold beverage every time due to our cleverly designed internal airflow system.

Quieter Operation

Create a comfortable service environment with our integrated hush kit.

Long-Life LED Lights

Premium quality LED lights for effective merchandising.

Storage

More internal space for product storage, reducing re-stocking time and increasing your selling time.



With SKOPE's Adaptive Design, you get greater flexibility to reflect an individual look.

SKOPE makes it easy to integrate bar refrigeration into your establishment with many customisable options available, including LED lighting options, wall or plinth mounting, a wide range of Dulux powder coated colour finishes, pass through, or specific dimensions that can maximise your available space to boost sales.



Energy Savings

BackBar X models now provide you with a quicker rate of return, saving up to \$200 per year.



Significant Energy Savings





Uses 24% less energy than the previous model

Saving \$200* per year



BB580X

Uses 22% less energy than the previous model

Saving \$235* per year



BB780X

Uses 14% less energy than the previous model

Saving \$197* per year

BackBar X Product Range

Model No.	Description	Dimensions (mm)	Electrical Info	rmation
		(HxWxD)	KW	Amps
Standard - Integral				
BB380X-2SW	2 door integral	920 x 1500 x 590	0.82	3.4
BB580X-3SW	3 door integral	920 x 2060 x 590	0.86	3.6
BB780X-4SW	4 door integral	920 x 2620 x 590	1.08	4.5
Tropical - Integral				
BB380XT-2SW	2 door integral	920 x 1500 x 590	0.82	3.4
BB580XT-3SW	3 door integral	920 x 2060 x 590	0.86	3.6
BB780XT-4SW	4 door integral	920 x 2620 x 590	1.08	4.5
Standard - Remote				
BB380Xr-2SW	2 door remote	920 x 1355 x 590	0.17	0.7
BB580Xr-3SW	3 door remote	920 x 1915 x 590	0.22	0.9
BB780Xr-4SW	4 door remote	920 x 2475 x 590	0.34	1.4
Tropical - Remote				
BB380XTr-2SW	2 door remote	920 x 1355 x 590	0.17	0.7
BB580XTr-3SW	3 door remote	920 x 1915 x 590	0.22	0.9
BB780XTr-4SW	4 door remote	920 x 2475 x 590	0.34	1.4

BackBar X is available in 2, 3, 4 swing door models. Available in tropical, integral and remoted, black, stainless steel and powder coated finishes. Sliding door currently not available.

BACKBAR X SERIES

Premium Range

Display / Beverage

Significantly More Energy Efficient

blade design ensures beverages

are chilled quickly and evenly

• New louvre design provides

quick and easy maintenance

Combining great looks with the latest energy savings and cooling performance technology, these cabinets make a stylish addition to any bar concept. The BackBar X range is designed to maximise beverage sales as well as being reliable, durable and aesthetically unique.

Options

R/H Services S/S Countertop Additional shelves Door lock kit

Long-Life Reliability

Tropical swing door Pass through (rear loading) Light dimmers

than previous swing door models, Frameless glass doors, new louvre • Updated controller with manual light switch blade design, and easy grip handle • Full length, LED horizontal light saving you up to \$200 per year · Quality materials and powder coated finish Performance and Maintenance • Redesigned airflow and fan

Ultra-Modern Look





Integrated Hush Kit

for quieter operation, reduced

by 5 dB when compared to

black, white and stainless

Available In

Adjustable Legs and Castors steel (additional cost applies for easy installation, positioning and relocation

Castor and Leg Height

1015 - 1035mm with castors 1070 - 1100 with legs 920mm without

Specifications

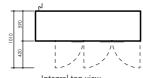
BackBar X Series Display / Beverage







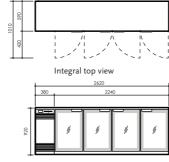




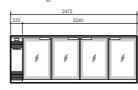








Integral front elevation



BB38oX - SWING/GLASS DOORS

Model BB380X-2SW BB380Xr-2SW	150 li		ler/Freezer Chiller Chiller	Gross Volume 380 litres
Height* Width Depth	Integral External (mm) 920 1500 590	Remote External (mm) 920 1355 590	Internal (mm) 758 1020 530	Total Shelf Area 1.41m² (including floor) Floor Area 0.89m² (integral sw.) 0.80m² (remote sw.)



• 9.709 MEPS (kWh/24h/m²)

• BB380Xr 2SW remote refrigeration duty 480 Watts at -5°C SST

• +1°C to +4°C in 40°C ambient

BB58oX - SWING/GLASS DOORS

B58oX-3SW B58oXr-3SW	190 Ir		Chiller Chiller	Gross Volume 580 litres Total Shelf Area
	Integral External (mm)	Remote External (mm)	Internal (mm)	2.20m² (including floor Floor Area
leight*	920	920	758	1.22m² (integral sw.)
/idth	2060	1915	1580	1.13m ² (remote sw.)
epth .	590	590	530	

• 11.175 MEPS (kWh/24h/m²)

• BB580Xr 3SW remote refrigeration duty 580 Watts at -5°C SST

• +1°C to +4°C in 40°C ambient

BB78oX - SWING/GLASS DOORS

BB780X-4SW BB780Xr-4SW	230	egral/Remote (Integral Remote	Chiller Chiller Chiller	Gross Volume 780 litres
Height* Width Depth	Integral External (mm) 920 2620 590	Remote External (mn 920 2475 590	Internal (mm) 758 2140 530	Total Shelf Area 2.98m² (including floor) Floor Area 1.55m² (integral sw.) 1.46m² (remote sw.)



• BB780Xr 4SW remote refrigeration duty 750 Watts at -5°C SST

• +1°C to +4°C in 40°C ambient









Clubs, pubs & bars



Quick service restaurants



Venues



Australia

Freephone 1800 121 535 Facsimile 1800 121 533

Email enquiry@skope.com.au

New Zealand

0800 947 5673 +64 (3) 983 3896 enquiry@skope.co.nz

For SKOPE terms and conditions of sale visit skope.com

 $\hbox{@}$ 2016 SKOPE Industries Ltd. All rights reserved.

SKOPE Industries Ltd. Reserves the right to alter specifications without notice. Visit skope.com for the most recent specifications.